A stochastic model of cascades in two-dimensional turbulence

Peter D. Ditlevsen

Centre for Ice and Climate, The Niels Bohr Institute, University of Copenhagen, Copenhagen, Denmark

(Received 8 January 2012; accepted 28 September 2012; published online 19 October 2012)

The dual cascade of energy and enstrophy in 2D turbulence cannot easily be understood in terms of an analog to the Richardson-Kolmogorov scenario describing the energy cascade in 3D turbulence. The coherent upscale and downscale fluxes point to non-locality of interactions in spectral space, and thus the specific spatial structure of the flow could be important. Shell models, which lack spatial structure and have only local interactions in spectral space, indeed fail in reproducing the correct scaling for the inverse cascade of energy. In order to exclude the possibility that non-locality of interactions in spectral space is crucial for the dual cascade, we introduce a stochastic spectral model of the cascades which is local in spectral space and which shows the correct scaling for both the direct enstrophy and the inverse energy cascade. © 2012 American Institute of Physics. [http://dx.doi.org/10.1063/1.4761834]

I. INTRODUCTION

The scaling relations for the energy spectrum in turbulence are consequences of the energy cascade in 3D turbulence¹⁹ and the dual cascades of energy and enstrophy in 2D turbulence.²⁰ The cascades follow from inviscid conservation of energy and enstrophy (in 2D), separation between forcing and dissipation scales and the sweeping of smaller eddies by larger scale flow, indicating that interactions are local in spectral space. The last assumption is based on the Richardson picture of energy flowing in a self-similar manner from large to small scales,¹³ and thus depends somewhat on the actual physical structure of the flow. In fact, experiments^{10,27} and simulations¹⁶ show that fully developed 3D turbulence has a filamented structure rather than a structure with eddies, or vortices, with smaller eddies inside as envisaged by Richardson.

In 2D turbulence the situation is quite different: Since enstrophy is also an inviscid invariant, the energy cascade is from smaller to larger scales. This inverse energy cascade is seen in both experiments^{25,28} and simulations.^{3,15,30} The scenario fits poorly into the Richardson picture. The inverse cascade of energy can be understood in the spectral domain by the argument of Fjørtoft:¹² An initial spectrum concentrated around a wave number k_0 will spread due to the nonlinear wave-wave interactions. In order to conserve both the integral of the spectral energy density E(k) and the integral of the spectral energy must move to smaller wave numbers as enstrophy moves to larger wave numbers. This argument does however not tell anything about the spatial structures mediating this dual cascade. The 2D turbulent flow does indeed, beside the lower dimensionality, seem to be different in its spatial structures from 3D turbulent flow.

II. CONCEPTUAL PICTURE OF 2D TURBULENCE

A 2D turbulence analog for the Richardson picture could be as follows: The flow is characterized by well localized energy-containing vortices where the flow in between the vortices is characterized by a strong shear accounting for the enstrophy dissipation. Vortices can merge, leading to even larger scale structures. For this picture the dual cascade can be explained in a simple heuristic scenario: Consider a vortex of linear scale *R* rotating as a rigid body with rotational speed Ω . Thus the velocity

1070-6631/2012/24(10)/105109/8/\$30.00

24, 105109-1

© 2012 American Institute of Physics

105109-2 Peter D. Ditlevsen

Phys. Fluids 24, 105109 (2012)

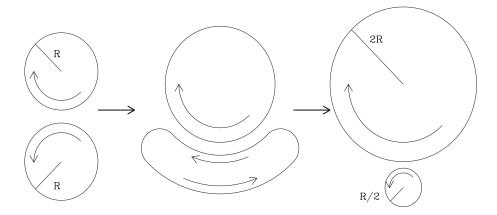


FIG. 1. Schematic cartoon of the scattering of two vortices of radii R in a 2D flow. The lower vortex is stretched in the flow of the upper vortex. This results in growth to size 2R of the upper vortex while a smaller vortex of size R/2 is scattered of. If the vortices are considered to perform rigid body rotations, the big upper vortex contains most of the energy while the small lower vortex contains most of the enstrophy. In this way the energy is cascaded to large scales while enstrophy is cascaded to small scales.

is $u_i(\mathbf{r}) = \epsilon_{ijl}\Omega_j r_l$ for r < R, falling off rapidly for r > R. Ω_i is perpendicular to the plane of the flow. The energy of the vortex is $E = (\pi/4)\Omega^2 R^4$ and the enstrophy is $Z = 4\pi \Omega^2 R^2$.

Consider now a flow of two such vortices of linear size *R*. Assume that they scatter in process after which two vortices of linear sizes, say, R/2 and 2R emerge. This is schematically shown in Figure 1. These new vortices have rotational speeds Ω_1 and Ω_2 , respectively. From energy and enstrophy conservation Ω_1 and Ω_2 are determined,

$$E/(\pi/4) = 2\Omega^2 R^4 = \Omega_1^2 (R/2)^4 + \Omega_2^2 (2R)^4,$$

$$Z/(4\pi) = 2\Omega^2 R^2 = \Omega_1^2 (R/2)^2 + \Omega_2^2 (2R)^2$$
(1)

from which we get $\Omega_1^2 = 32\Omega^2/5$ and $\Omega_2^2 = \Omega^2/10$. The energy is then redistributed such that $E_1 = E/5$ and $E_2 = 4E/5$, while the enstrophy is distributed such that $Z_1 = 4Z/5$ and $Z_2 = Z/5$. Thus the energy has moved to larger scales while the enstrophy has moved to smaller scales. Note that this picture only works in the 2D turbulence case where the integral of the vorticity is an inviscid invariant. The role of coherent structures and scattering of vortices in the cascade process is not at present clear and this is just one of several conceptual pictures proposed.^{4,29}

III. LOCALITY OF INTERACTIONS IN SPECTRAL SPACE

The possibility of non-local interactions in spectral space was argued as follows by Kraichnan:²¹ The nonlinear spectral flux of energy $\Pi(k)$ from a scale l = 1/k depends on some effective rate of shear S_k and the amount of energy at that scale kE(k). From dimensional counting we get

$$\Pi(k) \sim S_k k E(k). \tag{2}$$

From symmetry the mean rate of shear vanish in isotropic and homogeneous turbulence, thus the effective rate of shear should be estimated from the square of the shear, using the association $\frac{\partial u(l)}{l} \sim ku_k$:

$$S_k^2 \sim \int_K^k \kappa^2 u_\kappa^2 d\kappa = \int_K^k \kappa^2 E(\kappa) d\kappa, \tag{3}$$

where L = 1/K is the integral scale. The upper limit of the integral is truncated at wave number k because smaller scales shear (wave numbers >k) should average out, and thus not contribute to distorting eddies of scale 1/k. Assuming a scaling $E(k) \sim k^{\gamma}$, Eq. (3) gives $S_k^2 \sim (k^{\gamma+3} - K^{\gamma+3})$ where the last term vanishes for $K \ll k$ and $\gamma > -3$. Inserting into (2) gives the Kolmogorov scaling

105109-3 Peter D. Ditlevsen

 $\gamma = -5/3$ for the energy cascade. In this cascade the rate of shear is thus dominated by distortions at wave number k, and the cascade is thus dominated by local interactions. For the enstrophy cascade the situation is different, the spectral density of enstrophy is $Z(k) = k^2 E(k)$ and flux of enstrophy is

$$\Pi^Z(k) \sim S_k k^3 E(k),\tag{4}$$

thus the scaling exponent becomes $\gamma = -3$. This value is, however, marginal in the sense that the integral (3) becomes logarithmic divergent for $K \to 0$. Kraichnan suggested a logarithmic correction to the spectrum, $E(k) \sim k^{-3} (\log k/K)^{\delta}$. Inserting into (3) gives $S_k^2 \sim (\log k/K)^{\delta+1}$ which inserted into (4) gives a constant flux for $\delta = -1/3$. Thus in this case the spectrum depends on the integral scale L = 1/K and the interactions are non-local in spectral space. The arguments by Kraichnan have been significantly refined by Eyink,¹¹ still suggesting possibility of logarithmic corrections to the spectrum and non-local interactions. However, in order to observe logarithmic corrections to the spectrum very high Reynolds number flows must be observed. Results from numerical simulations are ambiguous, some show a pure k^{-3} spectrum,^{3,30} while other show a $k^{-3}(\log k/K)^{-1/3}$ spectrum.²⁶

IV. THE SHELL MODEL

An approach to modeling the cascade process as purely local in spectral space is taken in the one-dimensional shell models introduced by Obukhov²⁴ and Gledzer.¹⁴ In these models there are no meaningful representation of the spatial structure of the flow. The flow is represented by a set of generalized spectral velocity components u_n , associated with a wave number $k_n = \lambda^n$, where λ is a spectral shell spacing (typically $\lambda = 2$). The velocity u_n can be interpreted as some average representation of all spectral fluid velocity components u(k) within a shell $k_{n-1} < |k| < k_n$, thus the name "shell model." The dynamics of the shell models^{7,23} are, except for the tensorial structure, similar to the spectral Navier-Stokes equation:

$$\dot{u}_{n} = i \, k_{n} \left(u_{n+1}^{*} u_{n+2} - \frac{\epsilon}{\lambda} u_{n-1}^{*} u_{n+1} - \frac{\epsilon - 1}{\lambda^{2}} u_{n-2} u_{n-1} \right) - (\nu k_{n}^{2} + \nu_{1} k_{n}^{-2}) u_{n} + f \, \delta_{n, n_{0}}.$$
(5)

The terms in the first parenthesis correspond to the nonlinear advection and pressure gradient terms. The next term is the viscous dissipation and in the 2D case the large scale drag. The last term is a forcing term localized at some wave number k_{n_0} . The shell models have two quadratic inviscid invariants: the first one is energy,

$$E = \sum_{n} |u_n|^2, \tag{6}$$

and the second invariant determined by the free parameter is ϵ :

$$E_2 = \sum_n (\epsilon - 1)^{-n} |u_n|^2 = \sum_n k_n^{\alpha} |u_n|^2,$$
(7)

where the last equality defines the exponent $\alpha = -\log(\epsilon - 1)/\log \lambda$. For $0 < \epsilon < 1$ the factor $(\epsilon - 1)^{-n} = (-1)^n |\epsilon - 1|^{-n}$ has alternating signs for even and odd shell numbers *n* corresponding to a generalized helicity.^{6,17} For these parameter values the shell models are denoted 3D-like. For $1 < \epsilon < 2$ the second invariant is always positive corresponding to a generalized enstrophy, and the models are denoted 2D-like. The enstrophy has the same dimension as in the real 2D flow for $\alpha = 2$ and thus $\epsilon = 5/4$. The velocity in the shell models has no meaningful spatial structure, but the 3D-like shell models do exhibit a forward energy cascade, with a Kolmogorov scaling (K41) relation $\langle |u_n| \rangle \sim k_n^{-1/3}$. Recent interest in the 3D-like shell models has been on the numerical finding that not only do the models show K41 scaling relations, the models also show intermittency corrections to K41 leading to anomalous scaling relations similar to what is seen in high Reynolds number 3D turbulence.^{1,5} From inviscid energy conservation, there is an exact scaling relation for the nonlinear flux of energy $\langle \Pi_n \rangle = k_n \Delta_{n+1} - k_{n-1}(\epsilon - 1)\Delta_n = \overline{\epsilon}$, where $\overline{\epsilon}$ is the mean energy dissipation, and $\Delta_n = \langle Im(u_{n-1}u_nu_{n+1}) \rangle$ is a specific third order structure function. This corresponds to the 4/5th

105109-4 Peter D. Ditlevsen

TABLE I. Scaling exponents γ and κ for the energy spectrum, $E_n \sim k_n^{\gamma}$, and the eddy turnover time, $\tau_n \sim k_n^{\kappa}$ in the cases of cascade or equipartition of energy or enstrophy, respectively. The parameter α signifies the generalized enstrophy: $Z = \sum_n k_n^{\alpha} |u_n|^2$.

Exponent	Cascade		Equipartition	
	γ	ĸ	γ	κ
Energy	-2/3	-2/3	0	-1
$Z(\alpha = 1)$	-4/3	-1/3	-1	-1/2
$Z(\alpha = 2)$	-2	0	-2	0
$Z(\alpha = 1)$ $Z(\alpha = 2)$ $Z(\alpha = 3)$	-8/3	1/3	-3	1/2

law of homogeneous and isotropic 3D turbulence. The 4/5th law: $\langle \delta u_{\parallel}(l)^3 \rangle = -(4/5) \overline{\epsilon} l$ relating a third order correlator of the relative longitudinal velocity component, $\delta u_{\parallel} = (u_i(\mathbf{r} + \mathbf{l}) - \mathbf{u}_i(\mathbf{r}))\mathbf{l}_i/\mathbf{l}$ to the distance, $l = \sqrt{l_i l_i}$ and the mean energy dissipation, $\overline{\epsilon}$, is one of a few exact non-trivial statistical scaling relations derived from the Navier-Stokes equation.¹⁸

For the rest of this paper we shall focus on the 2D-like models and denote $E_2 = Z$. This case is more trickier: From classical scaling arguments we get the (constant) mean nonlinear flux of enstrophy through the inertial range as $\langle \Pi_n^Z \rangle \sim k_n^{\alpha+1} \langle |u_n| \rangle^3 \Rightarrow \langle |u_n| \rangle \sim k_n^{-(\alpha+1)/3}$. This is the corresponding Kolmogorov-Kraichnan scaling for the shell models. Obviously, in this case, as in 2D turbulence, the inviscid enstrophy conservation also leads to an exact scaling relation for a specific third order structure function.²² One heuristic argument for the transfer of enstrophy to smaller scales (larger wave numbers) is that the triad interactions will tend to distribute enstrophy evenly over the degrees of freedom of the system, which is the maximum entropy state. This state of equipartition of enstrophy defines a different scaling relation, $k_n^{\alpha} \langle |u_n|^2 \rangle \sim \text{const.} \Rightarrow \langle |u_n| \rangle \sim k_n^{-\alpha/2}$.

Now, for the dimensionally correct enstrophy ($\alpha = 2$) the two scalings are the same, so a cascade and a diffusive transport of enstrophy in quasi-equilibrium cannot be distinguished.^{2,9} This is an artifact of the shell models not present in 2D turbulence, where the spectral slope for enstrophy cascade is $\langle |u(k)| \rangle \sim k^{-1}$, while for equipartition it is $\langle |u(k)| \rangle \sim k^{-1/2}$. If the exponent α is different from 2, the scalings corresponding to enstrophy cascade and equipartition are different. For $0 < \alpha \le 2$ the 2D-like shell models show a forward enstrophy cascade, while for $\alpha \ge 2$ they show an equipartitioning of enstrophy. This numerical finding could be related to how the typical eddy turnover time τ_n depends on wave number. The typical eddy turnover time is simply defined by dimensional counting: $\tau_n = (k_n \langle |u_n| \rangle)^{-1} = (k_n \sqrt{\langle E_n \rangle})^{-1}$. Assuming the scaling $\overline{E}_n \sim k_n^{\gamma}$, the scaling for the eddy turnover time becomes $\tau_n \sim k_n^{\kappa} = k_n^{-(\gamma+2)/2}$. The scaling exponents in the energy range and for three values of α in the enstrophy range in the two cases of cascade or equipartition are summarized in Table I.

In the case of a cascade ($0 < \alpha \le 2$) the eddy turnover time decreases with increasing wave number, while in the case of equipartition ($\alpha \ge 2$) it increases with wave number, leaving time for upscale (from large to small wave numbers) transport of enstrophy to equilibrate.^{8,9} For the same reason the 2D-like shell models fail in simulating the inverse cascade of energy: For a spectrum corresponding to energy cascade the eddy turnover time decreases with increasing wave number (see Table I), which makes the transport of energy diffusive, preventing the classical inverse energy cascade (independent of α). The situation is summarized in Figure 2, where the energy spectra for the three cases, $\alpha = 1, 2, 3$ are shown: For $\alpha = 1$ the model has a cascade spectrum (dashed line), for $\alpha = 3$ it has an equilibrium spectrum (full line), while for $\alpha = 2$ the two spectra coincide.

It thus seems that one-dimensional models are unable to generate the dual cascade phenomenon characteristic for 2D turbulence, which suggests that the specific spatial structure of the flow is essential for the inverse energy cascade.

V. THE STOCHASTIC CASCADE MODEL

In order to investigate if the dual cascade is related to specific scale dependence of turnover times we construct a stochastic Markov chain model of the cascade process. As for the shell models

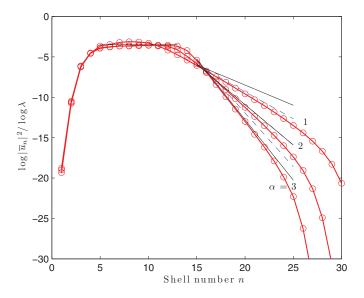


FIG. 2. Shell model energy spectra for $\alpha = 1, 2, 3$, ($\epsilon = 1 + \lambda^{-\alpha}$). The pumping scale is at wave number $n_0 = 15$. Other parameters of the simulations are: $\nu = 10^{-14}$, $\nu_1 = 100$, f = 1 + i. The dashed lines are the scaling relations corresponding to (forward) cascade of enstrophy, while the full lines correspond to equipartition of enstrophy. When the slope corresponding to equipartition is steeper than the slope corresponding to cascade ($\alpha = 3$), the model shows equipartition, while in the opposite case ($\alpha = 1$) it shows cascade. By the same token there is equipartition of energy in the inverse cascade range.

we define a chain of exponentially growing scales in wave number space $k_n = \lambda^n$. The dynamical variable associated with each scale is the energy E_n . The enstrophy Z_n is related to the energy as $Z_n = k_n^{\alpha} E_n$. The stochastic dynamical equation for E_n is:

$$dE_{n} = \{q_{n+1}E_{n+1} + (\epsilon - 1)q_{n-1}E_{n-1} - \epsilon q_{n}E_{n} + \tilde{q}_{n+1}\tilde{E}_{n+1} + (\epsilon - 1)\tilde{q}_{n-1}\tilde{E}_{n-1} - \epsilon \tilde{q}_{n}\tilde{E}_{n} - (\nu k_{n}^{2} + \nu_{1}k_{n}^{-2})E_{n} + f\delta_{n,n_{0}}\}dt,$$
(8)

where $\tilde{E}_n = \sqrt{E_{n-1}E_{n+1}}$ and $\{(q_n, \tilde{q}_n), n = 1, \dots, N\}$ are a set of 2N stochastic variables:

$$q_n(\tilde{q}_n) = \begin{cases} 1/dt \ (-1/dt) \text{ with probability } P_n \\ 0 \text{ with probability } (1 - P_n), \end{cases}$$
(9)

where $P_n = \min(1, dt/\tau_n)$, $\tau_n = 1/(k_n\sqrt{E_n})$ is defined as a dynamical eddy turnover time and dt is a time increment smaller than the smallest time scale in the system. The structure of the model is derived from the spectral Navier-Stokes equation or the similar Eq. (5): Multiplying the equation by the velocity u, using $E = u^2$, we get $\dot{E} \sim k\sqrt{E}E = E/\tau(k)$. It is straightforward to verify that energy and enstrophy are conserved in the unforced and inviscid case. The case $q_n = 1/dt$ corresponds to a triad interaction where energy is transferred from shell n to shells n - 1 and n + 1. The case $\tilde{q}_n = -1/dt$ corresponds to a triad interaction where energy is transferred from shells n - 1 and n + 1 and n + 1 to shell n. The choice of \tilde{E}_n as the geometric mean of the energies of the neighboring shells ensures that energies remain positive. Furthermore, in the case that the energy follows a perfect scaling relation, $E_n = E_0(k_n/k_0)^{\gamma}$, we have $\tilde{E}_n = E_n$ and the model has detailed balance in the sense that a (positive) energy/enstrophy transfer from shell n to the two neighboring shells has the same probability as a transfer in the opposite direction.

The stochastic model energy spectra for the three cases $\alpha = 1, 2, 3$ are shown in Figure 3. In all three cases the two scaling regimes of inverse cascade of energy and forward cascade of enstrophy are observed. The stochastic model thus, in contrast to the shell models, shows the same behavior of dual cascade as in 2D turbulence, so even though the eddy turnover time in the spectral range of inverse cascade of energy decrease with wave number, the system will not equilibrate. In the

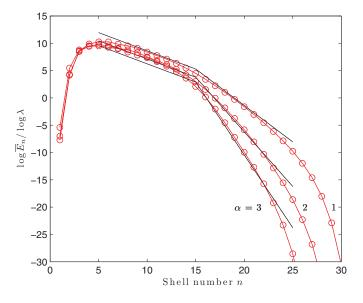


FIG. 3. Stochastic model energy spectra for $\alpha = 1, 2, 3, (\epsilon = 1 + \lambda^{-\alpha})$. The pumping scale is at wave number $n_0 = 15$. Other parameters of the simulations are: $\nu = 10^{-17}$, $\nu_1 = 0.5$, f = 0.1. The lines for $n > n_0$ are the scaling relations corresponding to (forward) cascade of enstrophy, while the lines for $n < n_0$ correspond to the K41 scaling for the inverse cascade of energy.

spectral range of inverse energy cascade where large scale energy dissipation and small scale energy pumping are well separated, there is a statistical steady state, $|\langle \Pi_n \rangle| = \overline{\varepsilon}$, where again $\overline{\varepsilon}$ is the mean energy dissipation. Correspondingly in the range of forward enstrophy cascade there is a statistical steady state, $\langle \Pi_n^Z \rangle = \overline{\eta}$, where $\overline{\eta}$ is the mean enstrophy dissipation. Similar to the shell model, the mean nonlinear transfer of energy $\langle \Pi_n \rangle$ and enstrophy $\langle \Pi_n^Z \rangle$ from shells $m \le n$ to shells m > n is easily calculated,

$$\langle \Pi_n \rangle = (\epsilon - 1) \langle q_n E_n \rangle - \langle q_{n+1} E_{n+1} \rangle + (\epsilon - 1) \langle \tilde{q}_n \tilde{E}_n \rangle - \langle \tilde{q}_{n+1} \tilde{E}_{n+1} \rangle$$
(10)

and

$$\langle \Pi_n^Z \rangle = k_n^{\alpha} (\langle q_n E_n \rangle - \langle q_{n+1} E_{n+1} \rangle + \langle \tilde{q}_n \tilde{E}_n \rangle - \langle \tilde{q}_{n+1} \tilde{E}_{n+1} \rangle).$$
(11)

Each of the terms on the right-hand sides has the form $\langle q_n E_n \rangle = \langle P_n E_n \rangle = k_n \langle E_n^{3/2} \rangle \equiv k_n \Delta_n$ or $\langle \tilde{q}_n \tilde{E}_n \rangle = -\langle P_n \tilde{E}_n \rangle = -k_n \langle (E_{n-1}E_n E_{n+1})^{1/2} \rangle \equiv -k_n \tilde{\Delta}_n$ and Eqs. (10) and (11) can be rewritten

$$\langle \Pi_n \rangle = k_n \{ (\epsilon - 1)(\Delta_n - \tilde{\Delta}_n) - \lambda(\Delta_{n+1} - \tilde{\Delta}_{n+1}) \}$$
(12)

and

$$\langle \Pi_n^Z \rangle = k_n^{\alpha+1} \{ (\Delta_n - \tilde{\Delta}_n) - \lambda (\Delta_{n+1} - \tilde{\Delta}_{n+1}) \}.$$
(13)

The energy and enstrophy fluxes for the case $\alpha = 2$ are shown in Figure 4. It clearly shows the dual cascade.

An exact scaling relation $\Delta_n = \tilde{\Delta}_n = ck_n^{3\gamma/2}$ would imply $\langle \Pi_n \rangle = \langle \Pi_n^Z \rangle = 0$ violating the non-zero inverse energy and forward enstrophy cascades. Numerical inspection shows that $(\Delta_n - \tilde{\Delta}_n)/\Delta_n \ll 1$ for all *n* (and α). Thus we may assume a K41 scaling relation $(\Delta_n - \tilde{\Delta}_n) = Ck_n^{3\gamma/2}$. In the range of inverse energy cascade, $k_n < k_{n_f}$ (or forward enstrophy cascade, $k_n > k_{n_f}$), $|\langle \Pi_n \rangle| = \overline{\varepsilon}$ (or 0) and $\langle \Pi_n^Z \rangle = 0$ (or $\overline{\eta}$), Eqs. (12) and (13) imply

$$|\langle \Pi_n \rangle| = Ck_n^{1+3\gamma/2} \{\lambda^{1+3\gamma/2} + (1-\epsilon)\} = \overline{\varepsilon} \text{ (or 0)}$$
(14)

and

$$\langle \Pi_n^Z \rangle = C k_n^{\alpha + 1 + 3\gamma/2} \{ \lambda^{1 + 3\gamma/2} - 1 \} = 0 \text{ (or } \overline{\eta}).$$
(15)

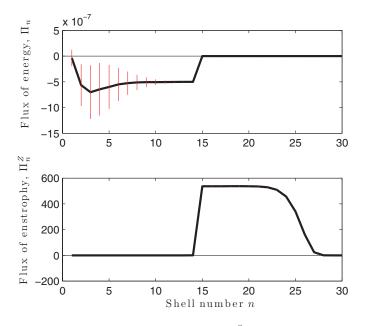


FIG. 4. The spectral fluxes of energy, Π_n (top panel), and enstrophy, Π_n^Z (bottom panel), for $\alpha = 2$. The red bars are one-sigma error bars, which are smaller than the line width for the enstrophy flux. The forcing is at shell number 15.

Both equations are fulfilled exactly when $\gamma = -2/3$ and $C = \overline{\epsilon}/(2 - \epsilon)$ (or in the case of enstrophy cascade, $\gamma = -2(\alpha + 1)/3$ and $C = \overline{\eta}/(\epsilon - 2)$), note that $\lambda^{-\alpha} = (\epsilon - 1)$. The scaling solutions corresponding to the dual Kolmogorov-Kraichnan cascades are obtained here from the exact cancellations of the two terms in the curly brackets.

VI. SUMMARY

In conclusion, the behavior of the stochastic model exhibiting dual cascade indicates that the scaling arguments leading to the prediction of dual cascade in 2D turbulence are indeed robust and that long range triad interactions in the spectral domain are not crucial for explaining the dual cascade. The model furthermore challenges the suggestion that the reason for why shell models exhibit equilibrium spectra and fail in reproducing the Kolmogorov spectrum for the inverse energy cascade should be related to the typical eddy turnover time scales leaving time for the energy to equilibrate before being cascade upscale.

ACKNOWLEDGMENTS

Discussions with Jes Ravnbøl and Erik Lindborg are most appreciated.

- ¹ Anselmet, F., Gagne, Y., Hopfinger, E. J., and Antonia, R. A., "High-order velocity structure functions in turbulent shear flow," J. Fluid Mech. **140**, 63–89 (1984).
- ² Aurell, E., Boffetta, G., Cristinti, A., Frick, P., Paladin, G., and Vulpiani, V., "Statistical mechanics of shell models for two-dimensional turbulence," Phys. Rev. E 50, 4705–4715 (1994).
- ³Boffetta, G. and Musacchio, S., "Evidence for the double cascade scenario in two-dimensional turbulence," Phys. Rev. E **82**(1), 016307 (2010).
- ⁴ Chen, S., Ecke, R. E., Eyink, G. L., Rivera, M., Wan, M., and Xiao, Z., "Physical mechanism of the two-dimensional inverse energy cascade," Phys. Rev. Lett. 96(8), 084502 (2006).
- ⁵ Crisanti, A., Jensen, M. H., Paladin, G., and Vulpiani, A., "Intermittency and predictability in a shell model for threedimensional turbulence," Physica D 76, 239–251 (1994).
- ⁶Ditlevsen, P. D., "Cascades of energy and helicity in the GOY shell model of turbulence," Phys. Fluids **9**, 1482–1484 (1997).

105109-8 Peter D. Ditlevsen

⁷ Ditlevsen, P. D., "Symmetries, invariants, and cascades in a shell model of turbulence," Phys. Rev. E 62, 484–489 (2000).

⁸ Ditlevsen, P. D., Turbulence and Shell Models (Cambridge University Press, 2011).

- ⁹ Ditlevsen, P. D. and Mogensen, I. A., "Cascades and statistical equilibrium in shell models of turbulence," Phys. Rev. E **53**, 4785–4793 (1996).
- ¹⁰Douady, S., Couder, Y., and Brachet, M. E., "Direct observation of the intermittency of intense vorticity filaments in turbulence," Phys. Rev. Lett. 67, 983–986 (1991).
- ¹¹ Eyink, G. L., "Locality of turbulent cascades," Physica D 207, 91–116 (2005).
- ¹² Fjørtoft, R., "On the changes in the spectral distribution of kinetic energy for two-dimensional non-divergent flow," Tellus **5**, 225–230 (1953).
- ¹³ Frisch, U., Turbulence, The Legacy of A. N. Kolmogorov (Cambridge University Press, Cambridge, 1995).
- ¹⁴ Gledzer, E. B., "System of hydrodynamic type admitting two quadratic integrals of motion," Sov. Phys. Dokl. 18, 216–217
- (1973).
- ¹⁵ Hossain, M., Matthaeus, W. H., and Montgomery, D., "Long-time state of inverse cascades in the presence of a maximum length scale," J. Plasma Phys. **30**, 479 (1983).
- ¹⁶ Jimenez, J., Wray, A. A., Saffman, P. G., and Rogallo, R. S., "The structure of intense vorticity in isotropic turbulence," J. Fluid Mech. 255, 65–90 (1993).
- ¹⁷Kadanoff, L., Lohse, D., and Schörghofer, N., "Scaling and linear response in the GOY turbulence model," Physica D 100, 165–186 (1997).
- ¹⁸ Kolmogorov, A. N., "Dissipation of energy in locally isotropic turbulence," C. R. (Dokl.) Acad. Sci. URSS **32**, 16–18 (1941).
- ¹⁹ Kolmogorov, A. N., "Local structure of turbulence in an incompressible liquid for very large Reynolds numbers," C. R. (Dokl.) Acad. Sci. URSS **30**, 299 (1941).
- ²⁰ Kraichnan, R. H., "Inertial ranges in two-dimensional turbulence," Phys. Fluids 10, 1417–1423 (1967).
- ²¹ Kraichnan, R. H., "Inertial-range transfer in two- and three-dimensional turbulence," J. Fluid Mech. 47, 525–535 (1971).
- ²² Lindborg, E., "Can the atmospheric kinetic energy spectrum be explained by two-dimensional turbulence?," J. Fluid Mech. 388, 259–288 (1999).
- ²³ L'vov, V. S., Podivilov, E., Pomyalov, A., Procaccia, I., and Vandembroueq, D., "Improved shell model of turbulence," Phys. Rev. E 58, 1811–1822 (1998).
- ²⁴ Obukhov, A. M., "On some general characteristics of the equations of the dynamics of the atmosphere," Izv. Akad. Nauk SSSR, Fiz. Atmos. Okeana 7, 695 (1971).
- ²⁵ Paret, J. and Tabeling, P., "Experimental observation of the two-dimensional inverse energy cascade," Phys. Rev. Lett. 79(21), 4162–4165 (1997).
- ²⁶ Pasquero, C. and Falkovich, G., "Stationary spectrum of vorticity cascade in two-dimensional turbulence," Phys. Rev. E **65**, 056305 (2002).
- ²⁷ Siggia, E., "Numerical study of small-scale intermittency in three-dimensional turbulence," J. Fluid Mech. 107, 375–406 (1981).
- ²⁸ Sommeria, J., "Experimental study of the two-dimensional inverse energy cascade in a square box," J. Fluid Mech. **170**, 139–168 (1986).

²⁹ Tabeling, P., "Two-dimensional turbulence: a physicist approach," Phys. Rep. 362(1), 1–62 (2002).

³⁰ Vallgren, A. and Lindborg, E., "The enstrophy cascade in forced two-dimensional turbulence," J. Fluid Mech. 671, 168–183 (2011).